BRILLIANT Lumina

Natural bright smile

COLTENE

(...

H₂O₂ was yesterday!

PAP is the future of tooth brightening.

BRILLIANT Lumina offers you an innovative in-office solution for tooth brightening – the first formula without hydrogen peroxide and carbamide peroxide. This is because BRILLIANT Lumina is based on the active ingredient PAP (phthalimido peroxy caproic acid). What makes it so special: the unique formula enables the PAP concentration to be kept sufficiently high to achieve a naturally brighter smile during treatment.

BRILLIANT Lumina – an asset for your practice

- Satisfied patients no tooth sensitivity during or after treatment.
- Gentle on the tooth structure analyses of tooth surfaces show that BRILLIANT Lumina does not have an erosive effect on the tooth structure.
- Simple treatment protocol the uncomplicated application of BRILLIANT Lumina can also be performed by dental practice staff.

not based on hydrogen peroxide

gentle on the teeth

painless

naturally brighter tooth shade



BRILLIANT Lumina Workflow



Before tooth brightening with BRILLIANT Lumina, a check-up is performed and the biofilm is removed.



The BRILLIANT Lumina activator is added to the gel.



The two components are mixed.



The gel is applied to the teeth.



Finally, the gingival barrier and the cotton rolls are removed.



After treatment, the mouth can be rinsed with water and a little can be drunk.



The reference shade is determined again. The result of the BRILLIANT Lumina treatment is a naturally brighter tooth shade.



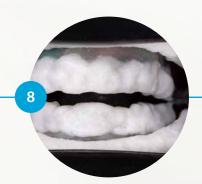
At the beginning, the reference shade of the teeth is evaluated together with the patient.



The gingiva is protected with cotton rolls and a gingival barrier.



One jar of gel is opened per application cycle.



The gel is left on the tooth surfaces during the application period.



The gel can be aspirated precisely after the application cycle using the ROEKO Surgitip.



Then the entire oral cavity is cleaned with water. The VacuSoft volumetric aspirator provides optimum support for this work step.



» I'm extremely satisfied: teeth brightening with BRILLIANT Lumina was completely painless and my teeth are naturally brighter – exactly what I wanted. «

Carmen, 47 years



For more information lumina.coltene.com

Convincing results

Well-documented patient cases and consistent results confirm the reliability of BRILLIANT Lumina. And patient satisfaction is also impressive.



Before and after images of tooth brightening with BRILLIANT Lumina

The clinical outcomes depend on the individual circumstances of the patient.



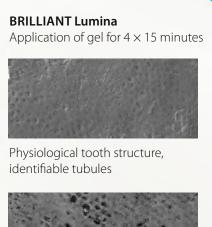
» I've never had tooth bleaching before because I was worried about unnaturally white teeth and pain sensitivity. However, the gentle method of BRILLIANT Lumina quickly convinced me. The natural brightening of my teeth is exactly what I was looking for – and all without pain during or after treatment.«


Andreas, 27 years

Scientifically based

Study on the surface structure of tooth surfaces


An analysis of the tooth samples impressively demonstrates that the tooth structure is not eroded after treatment with BRILLIANT Lumina. In contrast, a product containing 40% hydrogen peroxide leads to structural changes of the tooth surface.





No major changes are evident, the surface is still rather smooth, the dentine tubules are visible

Hydrogen peroxide 40% Application of gel for 3 × 20 minutes



Physiological tooth structure, identifiable tubules

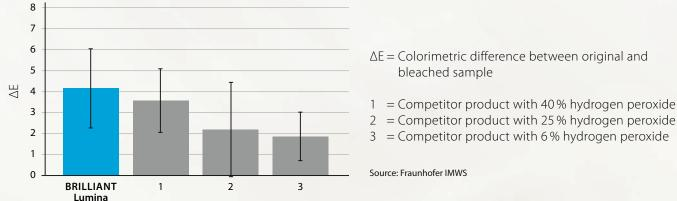


Fissured surface with change in surface morphology

Source: Empa, Swiss Federal Laboratories for Materials Science and Technology

Study on the shade change of tooth samples

Compared to conventional in-office bleaching products with hydrogen peroxide, BRILLIANT Lumina demonstrates effective brightening of the enamel samples. The brightening effect acts specifically on the tooth enamel. This keeps the tooth shade natural, as the shade of the dentine core is altered less.





For more information about the studies please go to lumina.coltene.com

Your **BRILLIANT** Lumina Kit for gentle tooth brightening

BRILLIANT Lumina Basic Kit 65002864

4 x Gel 1 × Activator 1 × Patient brochure



Products for the entire tooth brightening workflow

ROEKO Parotisroll 160001

ROEKO Luna Gold 109102

Dental roll with integrated spring action plastic rod

Easy to remove cotton

ROEKO Surgitip 462025

For targeted aspiration

ROEKO VacuSoft 60023549

High-volume gentle aspiration due to soft tips

wool roll due to skinfriendly fleece

Find out more about other **BRILLIANT** products and their special benefits



BRILLIANT EverGlow Universal Submicron Hybrid Composite





BRILLIANT Crios Reinforced Composite Bloc for Permanent Restorations

© COLTENE – www.coltene.com

Imprint/Publisher

Coltène/Whaledent AG Feldwiesenstrasse 20 9450 Altstätten / Switzerland T+41 71 757 53 00 info@coltene.com

Sales Contact

Coltène/Whaledent Ltd. The President Suite

Kendal House, Victoria Way Burgess Hill, West Sussex RH15 9NF/UK +44 1444 235486 info.uk@coltene.com

Service Center

service@coltene.com 00 800 11 0000 12 (UIFN) Mon. to Fri. 8 a.m. to 5 p.m. CEST

